General Concepts

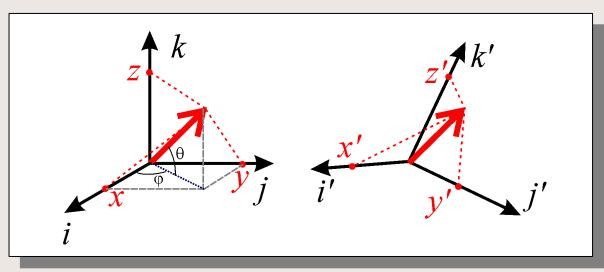
- Scalars, Vectors, Tensors, Matrices
- Fields
- Waves and wave equation
- Signal and Noise
- Reading:
 - > Telford et al., Sections A.2-3, A.5, A.7
 - > Shearer, 2.1-2.2, 11.2, Appendix 2

Scalar

- Non-directional quantity
 - Independent of the frame of reference used for measurement of spatial coordinates and orientation
 - Examples in geophysics:
 - Material density, fluid content
 - Temperature, pressure
 - Resistivity, electric potential
 - Gravity

Vector

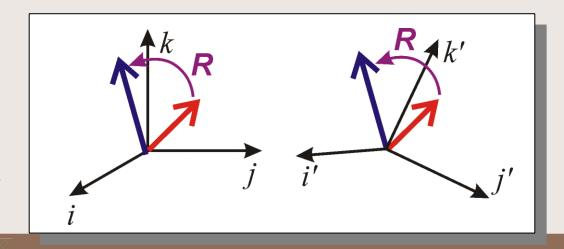
- Directional quantity
 - Possesses magnitude' and 'direction' and nothing else...
 - Thus it can be described by its amplitude and two directional angles (e.g., azimuth and dip)
 - Examples:
 - Particle displacement, velocity, acceleration
 - Electric, magnetic fields, current density
 - Characterized by projections on three selected axes: (x,y,z)...
 - > ...plus an agreement that the projections are transformed appropriately whenever the frame of reference is rotated



Tensor

(informal)

- Bi-Directional quantity
 - 'Relation' between two vectors;
 - Represented by a matrix:
 - 3×3 in three-dimensional space, 2×2 in two dimensions, etc.
 - ...however, this matrix is transformed whenever the frame of reference is rotated
- Examples:
 - Rotation operator, R in the plot below;
 - Stress and strain in an elastic body
 - → Tensor quantities often arise when describing anisotropy of the medium (dependence on the direction of applied force or wave propagation)



Vector operations

Summation: c = a + b $c_x = a_x + b_x$, $c_y = a_y + b_y$, $c_z = a_z + b_z$

or simply:
$$c_i = a_i + b_i$$

• Scaling: $\mathbf{c} = \lambda \mathbf{b}$

$$c_x = \lambda b_x, \quad c_y = \lambda b_y, \quad c_z = \lambda b_z$$
 $c_i = \lambda b_i$

• Scalar (dot) product:

$$c = a \cdot b = a_x b_x + a_y b_y + a_z b_z$$

"Einstein's" notation:
$$c = a_i b_i$$

Vector (cross) product:

$$\mathbf{c} = \mathbf{a} \times \mathbf{b} = \begin{vmatrix} \mathbf{i} & \mathbf{j} & \mathbf{k} \\ a_x & a_y & a_z \\ b_x & b_y & b_z \end{vmatrix}$$

$$c_i = \varepsilon_{ijk} a_j b_k$$

Two key matrices (1)

• Unit (identity):

$$\mathbf{I} = \begin{bmatrix} 1 & 0 & 0 \\ 0 & 1 & 0 \\ 0 & 0 & 1 \end{bmatrix} \qquad \boxed{I_{ij} = \delta_{ij}}$$

• δ_{ij} is called the "Kronecker symbol":

$$\delta_{ij} = \begin{cases} 1 & \text{for } i = j \\ 0 & \text{for } i \neq j \end{cases}$$

Exercise: evaluate $\delta_{ii} = ?$

Two key matrices (2)

• Antisymmetric (or permutation, "Levi-Civita") symbol:

$$\varepsilon_{ijk} = \begin{cases} 1 & \text{for } (i, j, k) = \text{even permutations of } (1, 2, 3) \\ -1 & \text{for odd permutations of } (1, 2, 3) \\ 0 & \text{otherwise} \end{cases}$$

$$\epsilon_{ijk} =$$

key identities:
$$\varepsilon_{ijj} \equiv \varepsilon_{kik} \equiv \varepsilon_{lli} \equiv 0$$

vector cross-product: $c_i = \varepsilon_{ijk} a_j b_k$

Exercise: evaluate $c_k = \varepsilon_{ijk} \delta_{ij}$

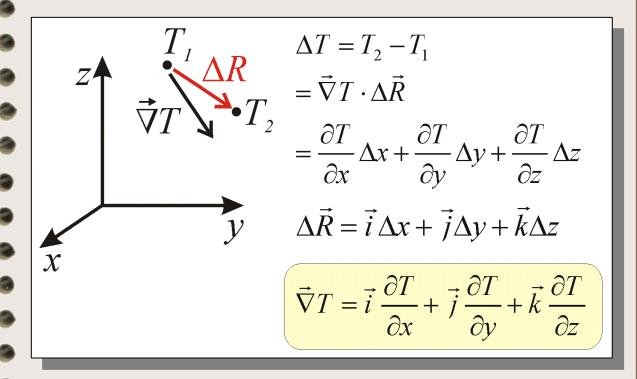
Field

- Physical quantity which takes on values at a continuum of points in space and/or time
 - Represented by a function of coordinates and/or time:
 - > Scalar: f(x, y, z, t) or $f(\mathbf{r}, t)$
 - Vector: $\hat{\mathbf{F}}(\mathbf{r},t)$ (spatially-variable force)
 - \rightarrow Tensor: $\sigma_{ij}(\mathbf{r},t)$ (stress)
 - Always associated with some source, carries some kind of energy, and often able to propagate waves
 - Ultimately, everything in physics is fields!

Scalar Fields

Gradient

- Spatial derivative of a scalar field (say, temperature, T(x,y,z,t))
- It is a Vector field, denoted ∇T ('nabla' T):



Vector Fields

Differential operations and relations

Gradient of a vector field is a tensor:

$$\left(gradU_{j}\right)_{i} = \partial_{i}U_{j}$$

Curl operation produces a new vector field:

$$(curl F)_i = \varepsilon_{ijk} \partial_j F_k$$

Two Important Relations

Divergence of a curl is always zero:

$$\operatorname{div}(\operatorname{\mathbf{curl}}(\boldsymbol{\psi})) \equiv 0.$$

This will be the S wave

Curl of a gradient is zero:

$$\operatorname{curl}(\operatorname{grad}(\phi)) \equiv 0.$$

This will be the P wave

• These properties are easily verified using Einstein's notation (<u>try this!</u>):

$$(\operatorname{\mathbf{grad}} U)_i = \partial_i U$$

$$\left(\operatorname{curl}\mathbf{F}\right)_{i} = \varepsilon_{ijk}\partial_{j}F_{k}$$

Static Fields and Waves

- Fields in geophysics typically exhibit either *static* or *wave* behaviours:
 - Static independent on time:

$$\frac{\partial T}{\partial t} = 0$$
 Stationary temperature distribution (geotherm).

 Wave – stable spatial pattern propagating with time:

$$\frac{1}{c^2} \frac{\partial^2 p}{\partial t^2} - \nabla^2 p = 0 \quad \text{Acoustic (pressure) wave.}$$
This is the typical form of wave equation;

This is the typical form of wave equation: c is the velocity of propagation.

$$p = f(x-ct)$$
 Plane wave propagating along the *X*-axis.

f(...) is the waveform at timet, it has its "zero" at x = ctand propagates to x > 0

Exercise: show this

Signal and Noise

- Geophysical data always contain some SIGNAL and some NOISE
 - → Signal 'deterministic' part that we want to know
 - Consistent with the method employed
 - Noise anything else mixed into the measurement
- Sources of noise:
 - ♦ Instrument
 - Geologic sources
 - → Too simple theory (*e.g.*, using 2-D sounding in a 3-D Earth)
- Types of noise:
 - Coherent (caused by the signal itself, worst of all)
 - ◆ Incoherent (random, coming from unrelated sources)
 - Such noise can be reduced by filtering
- Main task of data processing is to increase the signal/noise (S/N) ratio

S/N improvement by stacking (summation) of recordings

- "Stacking" (summation) is the most common approach to increasing the Signal/Noise ratio
- To derive the *S/N improvement factor*, consider stacking of *N* records with identical signals and random noise:

$$u_i(t) = s(t) + n_i(t)$$

• Stacked signal amplitude is proportional to *N*:

$$\sum_{i=1}^{N} u_i(t) = Ns(t) + \sum_{i=1}^{N} n_i(t)$$

• Noise power increases ∞N (despite what is commonly said, noise is not "attenuated" by stacking!):

$$\left[\sum_{i=1}^{N} n_{i}(t)\right]^{2} = \sum_{i=1}^{N} \sum_{j=1}^{N} n_{i}(t) n_{j}(t) = Nn^{2}(t)$$

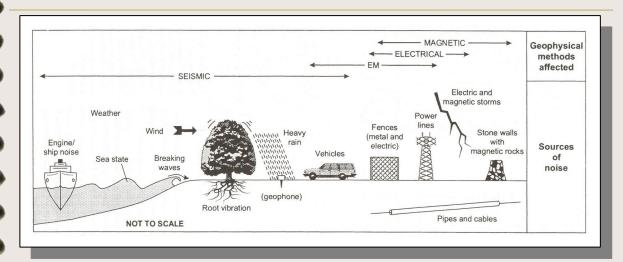
• Therefore:

$$\frac{S}{N} = \sqrt{N} \frac{S}{n}$$

S/N ratio increases as



Noise in Geophysical Measurements



- For seismics, the *signal* is represented by reflections and refractions
 - For 2D, also only those coming in-plane.
- Several factors cause degradation of the seismic signal:

